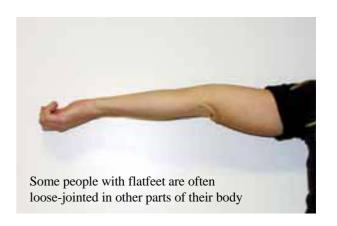
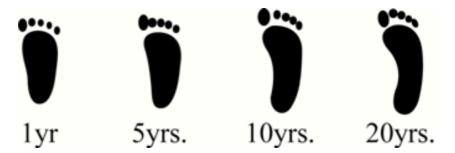
Flatfoot in Children

Introduction:

Children usually have low arches because they are loose-jointed and the arch flattens when they stand. When the child is otherwise normal, the condition is known as flexible flatfoot, which is thought to be a common normal variation in childhood. The natural history of most flexible flatfoot conditions is to slowly improve over time. Parents worry about flatfoot, but some degree of flatfoot is normal in infants and early childhood.

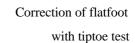




Examination:

The doctor will want to be certain that your child has the typical form of flexible flatfoot that will improve over time without treatment. The exam will access generalized ligamentous laxity, limb alignment, and a generalized neurologic examination. Often a tip toe test is performed. Children with typical flexible flatfoot will correct their flatfoot when standing on their tiptoes. This exam will confirm that the child does not have a rare type of flatfoot that is stiff and will not follow the normal course of slow selfcorrection.







Flexible flatfoot

Imaging:

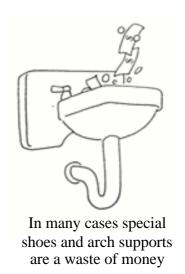
X-rays are sometimes ordered to assess flatfoot severity. In mild cases, they may not be required.





Treatment of Flatfoot.

Careful, modern research studies have confirmed that children with typical flexible flatfoot do not benefit by wearing corrective shoes or arch supports. In this research, children with similarly severe flatfoot were either treated with vigorous arch supports or with no treatment whatsoever. After several years of follow-up, the outcome was the same. Thus in most cases flexible flatfoot is not treated.



If a child has significant calf or foot pain, the doctor may suggest a lightweight tennis shoe that has a good arch support built into it. In many cases a formal insert or orthotic can be considered to make the child more comfortable.



Superfeet **BLUE** Insole Available at Sports Chalet, Chick's, REI & Nordstom

In some cases the flatfoot will be extremely severe and may require surgical correction.
Usually the decision is not made until 8-9 years of age. The need for surgical treatment is very rare.



Summary:

Flatfoot in children are a normal variation related to slight laxity of ligaments. The condition improves over time and research has shown that corrective shoes and inserts do not help to correct flatfoot. The condition slowly improves over time, whether or not it is treated. Accordingly, the scientific approach to flatfoot treatment is to not use expensive shoes or inserts. Instead comfortable normal shoes, at times with a store bought insert or going barefooted is appropriate, with the child being followed to monitor correction over time.

Treatment for Flexible Flatfoot in Infants and Children. JBJS Vol.71-A, No. 6 July 89.